# Victaulic® FireLock™ Series FL-QR/SW Standard Coverage, Quick Response Horizontal Sidewall and Recessed Horizontal Sidewall Sprinklers K2.8 (4.0), K4.2 (6.1), K5.6 (8.1), K8.0 (11.5)











# 1.0 PRODUCT DESCRIPTION

QUICK RESPONSE HORIZONTAL SIDEWALL					
SIN	V2826	V4226	V2710	V3410	
ORIENTATION	Horizontal Sidewall	Horizontal Sidewall	Horizontal Sidewall	Horizontal Sidewall	
K-FACTOR <sup>1</sup>	2.8 lmp./4.0 S.I.	4.2 lmp./6.1 S.l.	5.6 lmp./8.1 S.l.	8.0 lmp./11.5 S.l.	
CONNECTION	½" NPT/15mm BSPT	½" NPT/15mm BSPT	½" NPT/15mm BSPT/IGS	34" NPT/ 20mm BSPT/IGS	
MAX. WORKING PRESSURE	175 psi/1200 kPa	175 psi/1200 kPa	175 psi/1200 kPa	175 psi/1200 kPa	
GLOBE RE-DESIGNATION	GL2826	GL4226			
GLOBE EQUIVALENT			GL5626	GL8127	

QUICK RESPONSE RECESSED HORIZONTAL SIDEWALL						
SIN	V2826	V4226	V2710	V3410		
ORIENTATION	Horizontal Sidewall	Horizontal Sidewall	Horizontal Sidewall	Horizontal Sidewall		
K-FACTOR <sup>1</sup>	2.8 lmp./4.0 S.I.	4.2 lmp./6.1 S.l.	5.6 lmp./8.1 S.I.	8.0 lmp./11.5 S.I.		
CONNECTION	½" NPT/15mm BSPT	½" NPT/15mm BSPT	½" NPT/15mm BSPT ½" NPT/15mm BSPT			
MAX. WORKING PRESSURE	175 psi/1200 kPa	175 psi/1200 kPa	175 psi/1200 kPa	175 psi/1200 kPa		
ESCUTCHEON	Recessed	Recessed	Recessed	Recessed		
GLOBE RE-DESIGNATION	GL2826	GL4226				
GLOBE EQUIVALENT			GL5626	GL8127		
AVAILABLE GUARDS						
SPRINKLER	V28	V42	V27	V34		
Horizontal Sidewall						

AVAILABLE WRENCHES							
Sprinkler	V56-2 Recessed	V56 Open End	V27-2 Recessed	V27 Open End	V34-2 Recessed	V34 Open End	¾₁6 Hex-Bit
V2826 and V4226							
V2710							
V3410							

Factory Hydrostatic Test: 100% @ 500 psi/3447 kPa/34 bar

Min. Operating Pressure: UL/FM: 7psi/48 kPa/.5 bar

**Temperature Rating:** See tables in section 2.

 $^{\,1}$   $\,\,$  For K-Factor when pressure is measured in bar, multiply S.I. units by 10.0.

ALWAYS REFER TO ANY NOTIFICATIONS AT THE END OF THIS DOCUMENT REGARDING PRODUCT INSTALLATION, MAINTENANCE OR SUPPORT.



# 2.0 CERTIFICATION/LISTINGS









HORIZONTAL SIDEWALL APPROVALS/LISTINGS					
SIN	V2826	V4226	V2710	V3410	
Nominal K Factor Imperial	2.8	4.2	5.6	8	
Nominal K Factor S.I. <sup>2</sup>	4.0	6.1	8.1	11.5	
Orientation	Horizontal Sidewall	Horizontal Sidewall	Horizontal Sidewall	Horizontal Sidewall	
Escutcheon	Flush   Extended	Flush   Extended	Flush   Extended	Flush   Extended	
		Approved Tempera	ature Ratings F°/C°		
cULus 4" – 12" Deflector Distance	135°F/57°C 155°F/68°C 175°F/79°C 200°F/93°C 286°F/141°C	135°F/57°C 155°F/68°C 175°F/79°C 200°F/93°C 286°F/141°C	135°F/57°C 155°F/68°C 175°F/79°C 200°F/93°C 286°F/141°C	135°F/57°C 155°F/68°C 175°F/79°C 200°F/93°C 286°F/141°C	
FM	-	-	135°F/57°C 155°F/68°C 175°F/79°C 200°F/93°C 286°F/141°C	-	
LPCB	-	-	135°F/57°C 155°F/68°C 175°F/79°C 200°F/93°C 286°F/141°C	-	
CE	-	-	135°F/57°C 155°F/68°C 175°F/79°C 200°F/93°C 286°F/141°C	-	

RECESSED HORIZONTAL SIDEWALL APPROVALS/LISTINGS					
SIN	V2826	V4226	V2710	V3410	
Nominal K Factor Imperial	2.8	4.2	5.6	8	
Nominal K Factor S.I. <sup>2</sup>	4.0	6.1	8.1	11.5	
Orientation	Horizontal Sidewall	Horizontal Sidewall	Horizontal Sidewall	Horizontal Sidewall	
Escutcheon	RECESSED	RECESSED RECESSED		RECESSED	
	Approved Temperature Ratings F°/C°				
cULus 4" – 12" Deflector Distance ½" and ¾" Adjustment Escutcheon "	135°F/57°C 155°F/68°C 175°F/79°C 200°F/93°C 286°F/141°C	135°F/57°C 155°F/68°C 175°F/79°C 200°F/93°C 286°F/141°C	135°F/57°C 155°F/68°C 175°F/79°C 200°F/93°C	135°F/57°C 155°F/68°C 175°F/79°C 200°F/93°C	
FM ½" Adjustment Escutcheon Only	-	-	135°F/57°C 155°F/68°C 175°F/79°C 200°F/93°C	-	

<sup>&</sup>lt;sup>2</sup> For K-Factor when pressure is measured in Bar, multiply S.I. units by 10.

# NOTES

- Listings and approval as of printing.
- Where cULus Listed, Polyester and VC-250 Coatings Listed as Corrosion Resistant
- Where FM Approved, VC-250 Coating Approved as Corrosion Resistant
- New York City Acceptance All UL Listed and/or FM Approved sprinklers acceptable to NYC per section 28-113 of the Administrative Code and the OTCR Rule



victaulic.com

# 3.0 SPECIFICATIONS - MATERIAL

**Deflector:** Bronze

**Bulb Nominal Diameter: 3.0mm** 

**Load Screw:** Bronze **Pip Cap:** Bronze

Spring Seal: PTFE coated Beryllium nickel alloy

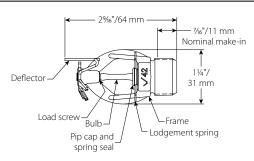
Frame: Brass

Lodgement Spring: Stainless steel Installation Wrench: Ductile iron Sprinkler Frame Finishes:

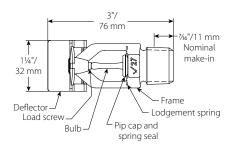
- Plain brass
- Chrome plated
- White polyester painted<sup>3, 4</sup>
- Flat black polyester painted<sup>3, 4</sup>
- Custom polyester painted<sup>3, 4</sup>
- VC-250<sup>5</sup>
- <sup>3</sup> Not available on the Intermediate Level Style Pendent.
- <sup>4</sup> UL Listed for corrosion resistance.
- UL Listed and FM Approved for corrosion resistance.

### NOTE

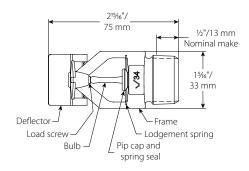
• For cabinets and other accessories refer to separate sheet.



V2826, V4226

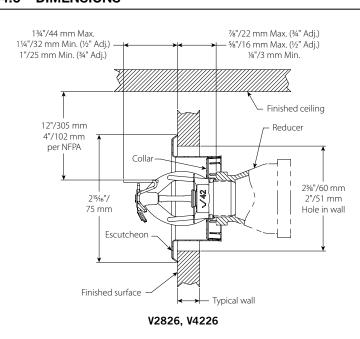


V2710



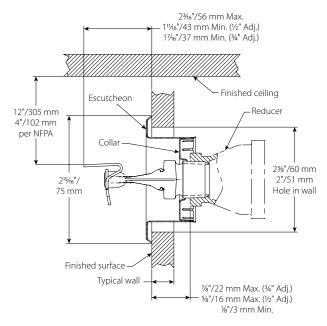
V3410

# 4.0 DIMENSIONS

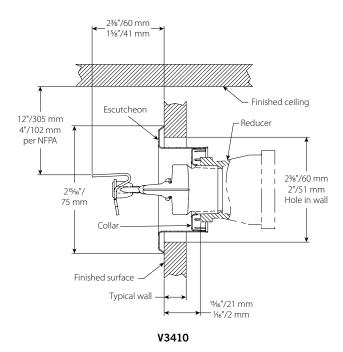




# 4.0 DIMENSIONS (CONTINUED)



V2710





4

victaulic.com

# 5.0 PERFORMANCE

Sprinkler is to be installed and designed as per NFPA, FM Datasheets, or any local standards.

### 6.0 NOTIFICATIONS











# WARNING

- Read and understand all instructions before attempting to install any Victaulic products.
- Always verify that the piping system has been completely depressurized and drained immediately prior to installation, removal, adjustment, or maintenance of any Victaulic products.
- Wear safety glasses, hardhat, and foot protection.

Failure to follow these instructions could result in death or serious personal injury and property damage.

- These products shall be used only in fire protection systems that are designed and installed in accordance with current, applicable National Fire Protection Association (NFPA 13, 13D, 13R, etc.) standards, or equivalent standards, and in accordance with applicable building and fire codes. These standards and codes contain important information regarding protection of systems from freezing temperatures, corrosion, mechanical damage, etc.
- The installer shall understand the use of this product and why it was specified for the particular application.
- The installer shall understand common industry safety standards and potential consequences of improper product installation.
- It is the system designer's responsibility to verify suitability of materials for use with the intended fluid media within the piping system and external environment.
- The material specifier shall evaluate the effect of chemical composition, pH level, operating temperature, chloride level, oxygen level, and flow rate on materials to confirm system life will be acceptable for the intended service.

Failure to follow installation requirements and local and national codes and standards could compromise system integrity or cause system failure, resulting in death or serious personal injury and property damage.

## 7.0 REFERENCE MATERIALS

**Ratings:** All glass bulbs are rated for temperatures from -67°F/-55°C.

1-40: Victaulic FireLock™ Automatic Sprinklers Installation and Maintenance Instructions
I-V9: Style V9 Victaulic FireLock™ IGS™ Installation-Ready™ Sprinkler Coupling Installation Instructions

### User Responsibility for Product Selection and Suitability

Each user bears final responsibility for making a determination as to the suitability of Victaulic products for a particular end-use application, in accordance with industry standards and project specifications, as well as Victaulic performance, maintenance, safety, and warning instructions. Nothing in this or any other document, nor any verbal recommendation, advice, or opinion from any Victaulic employee, shall be deemed to alter, vary, supersede, or waive any provision of Victaulic Company's standard conditions of sale, installation guide, or this disclaimer.

# Intellectual Property Rights

No statement contained herein concerning a possible or suggested use of any material, product, service, or design is intended, or should be constructed, to grant any license under any patent or other intellectual property right of Victaulic or any of its subsidiaries or affiliates covering such use or design, or as a recommendation for the use of such material, product, service, or design in the infringement of any patent or other intellectual property right. The terms "Patented" or "Patent Pending" refer to design or utility patents or patent applications for articles and/or methods of use in the United States and/or other countries.

### Note

This product shall be manufactured by Victaulic or to Victaulic specifications. All products to be installed in accordance with current Victaulic installation/assembly instructions. Victaulic reserves the right to change product specifications, designs and standard equipment without notice and without incurring obligations.

### Installatio

Reference should always be made to the Victaulic installation handbook or installation instructions of the product you are installing. Handbooks are included with each shipment of Victaulic products, providing complete installation and assembly data, and are available in PDF format on our website at www.victaulic.com.

### Warranty

Refer to the Warranty section of the current Price List or contact Victaulic for details.

### Trademarks

*Victaulic* and all other Victaulic marks are the trademarks or registered trademarks of Victaulic Company, and/or its affiliated entities, in the U.S. and/or other countries.

